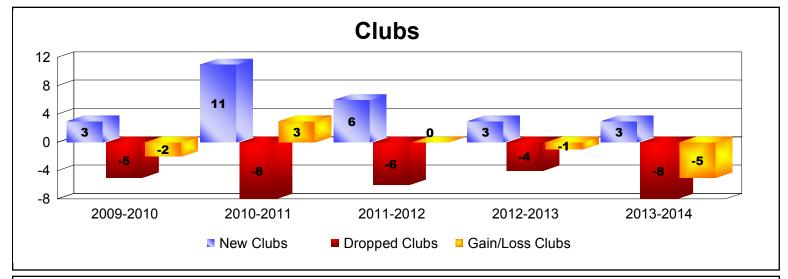
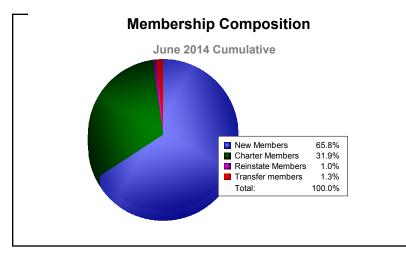
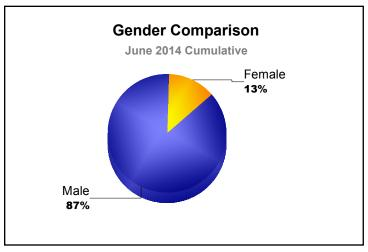
District 324A5 As of June 2014 Cumulative

Year	New Clubs	Dropped Clubs	Gain/ Loss Clubs	New Members	Charter Members	Reinstate Members	Transfer Members	Total Member Added	Total Members Dropped	Gain/ Loss Members
2009-2010	3	-5	-2	206	61	9	5	281	-291	-10
2010-2011	11	-8	3	278	236	15	6	535	-354	181
2011-2012	6	-6	0	321	120	35	8	484	-338	146
2012-2013	3	-4	-1	206	60	29	12	307	-452	-145
2013-2014	3	-8	-5	254	123	4	5	386	-339	47
Average	5	-6	-1	253	120	18	7	399	-355	44









MBR0065 Page 1 of 1 9/2/2014 12:30:58PM